



# THE JEWSON DIFFERENCE.

Family life revolves around the kitchen. From early morning breakfast to late-night laughs and last-minute homework. That's why for over 30 years, Jewson has refined its kitchen offering to provide an unbeatable one-stop-shop for both trade and public. Whatever your dream kitchen looks like, Jewson has a huge range of kitchens and accessories to suit every budget and taste.



#### **QUALITY CRAFTSMANSHIP**

There's no compromise on quality. Our entire range is as stylish as it is durable. All our kitchens and related accessories will withstand daily life and then some. In fact, we're so confident in the quality of our products, our kitchens come with up to a 10-year guarantee.



#### FREE DESIGN CONSULTATION

To help you get the most out of your kitchen and budget, we offer free design consultations with our Design Consultants. They will take the time to understand your requirements and design a kitchen that suits your budget and needs.



#### KITCHEN SHOWROOMS

See what your dream kitchen looks and feels like in one of nearly 50 kitchen showrooms nationwide. Find your nearest at jewsonkitchens.co.uk



#### **BUILD AVIATOR**

The pressures of estimating a project can be time consuming and difficult. Build Aviator offers the most effective and comprehensive estimating service available. It provides an accurate and efficient estimate of materials, labour and plant tool hire required, using products that are locally available. This service is extremely beneficial for new-build projects, extensions and existing conversions.

For more information visit jewson.co.uk/buildaviator or call 03333 321502.

#### **PLANNING**

We've put three simple steps together to help you make your dream kitchen a reality.

#### MODERN 18

Sleek surfaces and sumptuous curves define the visual language of our Modern collection.

jewsonkitchens.co.uk

## CLASSIC


The pure elegance of our Classic collection incorporates the very best of what the shaker and traditional collections have to offer.

46



#### HANDLES AND DOORS 68

Choose from a range of doors and handles to complete your look and complement your kitchen.



Whether you're planning a kitchen refresh, starting again with the family in mind, or building from scratch, follow these three simple steps to make your dream kitchen a reality.



1. RESEARCH & PLANNING

#### INSPIRATION

Inspiration is everywhere – and not just in kitchens. Look on Instagram, Pinterest and in magazines. Take photos in restaurants, friend's kitchens and in shops. If you see something you like, save it and make a mood board (Pinterest is a great online tool for this).



Download the Instagram app or view online at instagram.com



Make an online inspiration board at pinterest.com



View our range of kitchens at jewsonkitchens.co.uk



The early stages of planning your dream kitchen are exciting and understandably so. But it's important to start with both feet on the ground – with a budget. Have a number in mind and stick to it.

#### HIRE A LOCAL BUILDER

Fitting a kitchen can be tricky, which is why we highly recommend finding a local tradesperson.

Their knowledge and expertise will be invaluable.

If you need help finding a professional kitchen fitter ask friends and family, use a recommendation site such as checkatrade.com or visit bikbbi.org.uk for fitters registered with the British Institute of Kitchen, Bedroom and Bathroom installation.

#### **MEASURE**

If you enlist the help of a tradesperson they will do this for you – if not, measure the space your kitchen currently takes up and where it could expand into. Don't forget to measure doors, walls and windows too. The more measurements you take, the better equipped you are to design a kitchen that suits your specific needs.

**TIP.** Note the position of the plumbing and electrical points. Their location will be the key to planning the layout of your kitchen.



## EMERGING KITCHEN TRENDS

## ELEGANT MARBLES

This look is no longer about pure white and monochromatic schemes.

New modern styles add warmth through neutrals in shades of blush, cashmere and porcelain that can be married with pale marbles and linen textures. For uncluttered simplicity, opt for handleless cabinets, slim profile surfaces and keep the view clear with appliances that retract or fit flush.









## NATURAL HERITAGE

Choose an in–frame timber door or a crisp skinny shaker and match with fresh tones and warm metallic details for a modern yet calm take on the traditional classic style. Textured timbers and bright surfaces showcasing a natural, handcrafted feel complete this light yet luxurious look.





# THE GREAT INDOORS

Extend the relaxing tones of your garden into your kitchen for a seamless transition between outdoor and indoor living spaces.

Use earthy tones of sepia, clay and ochre with natural greens, bronzes and timber materials that allow the woodgrain to flourish.

# INDUSTRIAL REVOLUTION

Use soft tones of concrete and grey walnut with bold colours like anthracite and indigo for that contrasting harmony. Structural design features like black storage cubes or brick tiles help create a unique industrial style. Knurled handles and gunmetal detailing spotlight the engineering that goes into each item's production.







jewsonkitchens.co.uk




When redesigning your kitchen, think about how you move around it.

Where do you plan on having the fridge, sink and cooker?

These are the three areas you use the most, therefore it's good to apply the Triangle Concept to your kitchen.

The Triangle Concept is easy to implement. You simply place the fridge, sink and cooker in locations that form the shape of a triangle. Spacing them out equally will allow easy, seamless access to each. It doesn't matter if your kitchen is a galley, U-shape, L-shape or open plan. The Triangle Concept still applies.



#### LIGHTING

The lighting you choose will define your kitchen. It can set the mood or become a feature. Think about what you want your lighting to do. Be a focal point? Light a workspace or simply illuminate a room low on natural light?

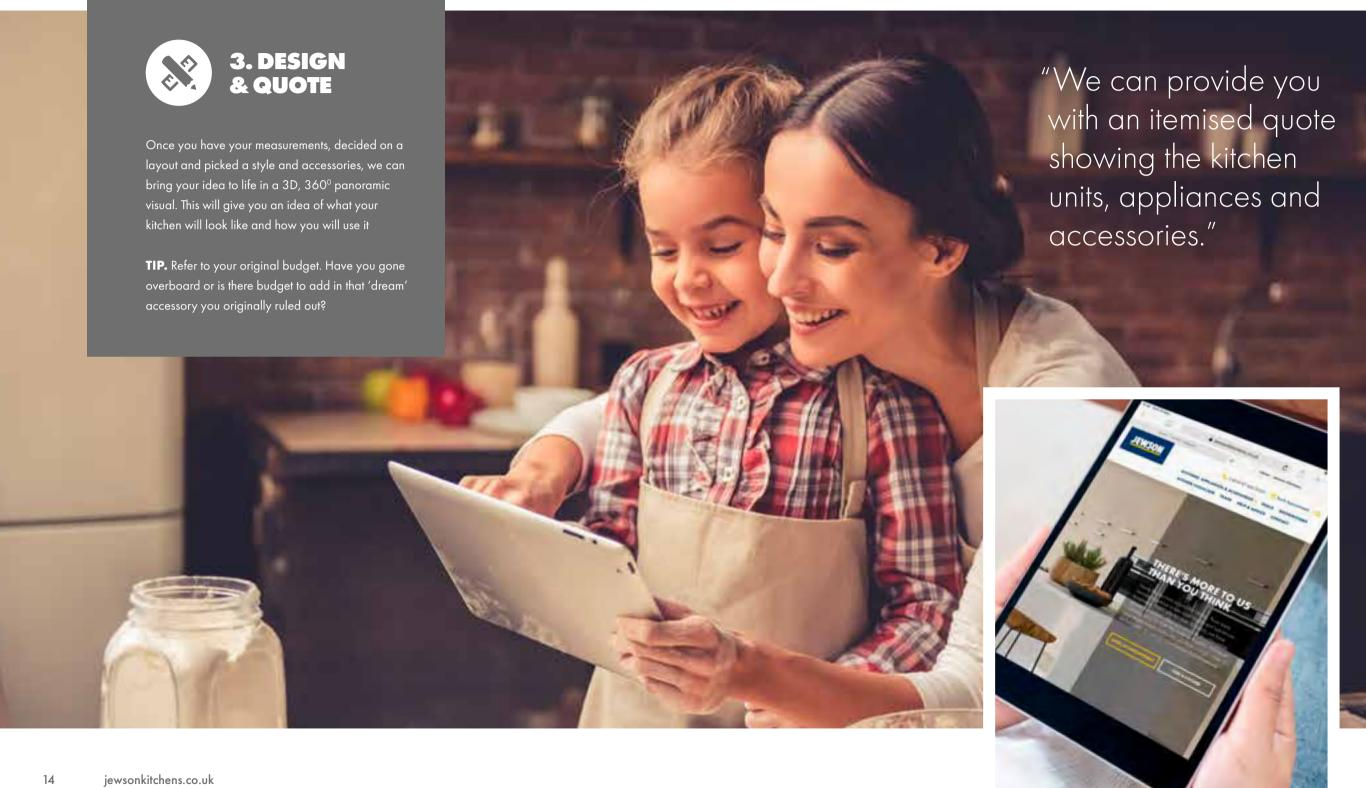
#### WALLS & FLOORS

Walls and floors are a canvas to add your personality. We have a wide selection of flooring options including: hardwearing tiles, luxurious underfloor heating, natural wood and the all-round brilliance of new vinyl technology.

#### PLUMBING AND HEATING

The positioning of your plumbing and electrical points will define where your cabinets and appliances are located.

Moving the sink for example is possible, but may impact your budget.



#### FREE DESIGN CONSULTATION

If you'd like a helping hand in the design, layout and styling of your kitchen, we can provide you with your own personal Design Consultant. They can help you every step of the way. Starting with a visit to your home, they will take measurements, discuss your budget and take the time to understand your wants and needs for the working space. Alternatively, they can work from photographs you supply and provide a remote virtual design consultation.

The next step will be to produce a CAD drawing and high-quality 3D renders of your kitchen, to help you visualise the space. At this stage, your Design Consultant will talk you through current trends and styles, as well as samples to make sure individual aesthetic and practical considerations are all catered for. Once you have decided on your dream kitchen, they will work with you and your kitchen fitter to make the whole process as seamless as possible.



#### DIRECT TO YOU

Many of our kitchens are available with free delivery, with those nifty little gadgets and finishing touches available for collection from your local Jewson branch.

jewsonkitchens.co.uk

#### **OUR KITCHENS**

A perfect blend of style and luxury, the By Design collection makes choosing your dream kitchen effortless. The kitchens in the By Design collection are available as self-assembly; ready assembled; or ready assembled premium, with soft-close doors and drawers included as standard. The By Design collection has a kitchen style to suit every home, from classic timber framed to our modern selection for a more adventurous, contemporary look.



of Married

Geneva Ice Cashmere

66mm void and 3mm removable back panel provides easy installation.

18mm cabinet and shelves in a choice of colours.

Certain ranges can also be supplied with cabinet sides to match door colours at no extra cost, eliminating the need for end panels.

Fully extendable and adjustable soft-close
Atira metal drawer box.

Internal depths of 265mm for standard wall units and 495mm for base units.

Three-way fully adjustable soft-close all metal clip-on hinges.

Adjustable feet with clip-on plinth with optional dust seal.

#### UPGRADE:

Oak drawer boxes available as an upgrade on classic ranges.

#### PREMIUM UNITS:

15mm back panels on base and 8mm on wall units for excellent rigidity. Robust PVC edging on all cabinet and shelf fronts in a range of complementary colours.

Internal depths of 305mm for premium wall units.

## MODERN

Whether you prefer sleek, seamless sophistication or eclectic industrial chic, our modern collection can cater for your personal style. Contrast textures and materials, sultry tones and luxe metallics, for a contemporary kitchen that's bang on trend.

- 20 BADEN
- 26 OSLO
- 30 LUCIDO
- 34 GENEVA
- 36 METRA
- 40 LISBON42 BERLIN
- 44 MADRID




## **BADEN FORM & ICE**

#### **££££**

Baden showcases the doors from our favourite ranges in an uber-chic truly handleless format. Form and Ice ranges feature doors from some of our popular modern handled ranges, whose minimalist style can be accented with a selection of contrasting trims.

Door spec:

Form: 18mm PVC edged MFC. Ice: 19mm gloss painted MFC.







Gloss Ice Anthracite Ice Platinum Ice Cashmere Ice Ivory

20

Gloss

Gloss

Ice White

#### Form Colours















Matt



Grey Grained Grained





Matt Cobble Matt Cashmere Matt Porcelain

450

#### Trim Colours

Matt Black







Baden Trim

For cooking appliances, please see page 84





Modern – Baden

Baden Trim

jewsonkitchens.co.uk jewsonkitchens.co.uk 21

-

## **BADEN TREND**

#### **££££**

Baden's pin-sharp geometric style is the perfect partner for the Lucido range. Trend will take your breath away.

#### Door spec:

22

18mm gloss painted and lacquered/matt painted/matt timber effect MDF.





Trend Colours



Walnut



Anthracite



Dusk Grey



Gloss Gloss Pearl Grey White

Trim Colours

Matt Black





Baden Trim



Baden Trim





Baden Trim

23


## **BADEN AVANT**

#### **££££**

Avant takes Baden's elegant modernity to another level. This handleless range features chamfered doors to accentuate the geometric lines and create a tactile experience. This is a new era in kitchen design.

#### Door spec:

18mm painted/lacquered timber effect MDF with a chamfered edge.





#### Avant Colours



Walnut









































PTO Matt

Dusky Pink



Atlantic Green Sage

PTO Matt



PTO Matt





PTO Matt





PTO Matt



Duck Egg Blue Platinum



PTO Matt





PTO Matt



PTO Matt



PTO Matt



PTO Matt



PTO Matt Chalk White



## **OSLO**

#### **££££**

Add a touch of glamour to your home with calming tones of the Oslo range.

The integrated handle delivers beautifully clean lines to create an ultra-modern kitchen.

Door spec:

22mm gloss painted MDF.





#### Oslo Colours





Pearl Grey



Gloss White

## **OSLO PAINT TO ORDER**

#### **££££**

With smooth, sleek doors in a variety of flawless matt finishes, Oslo Paint to Order incorporates a sleek and highly contemporary feel. This kitchen is well complemented by modern features and appliances.

Door spec:

22mm matt painted MDF.





#### Oslo PTO Colours



Matt

Bottle Green Cobble Grey Clay

Matt Atlantic Green Cooks Blue

Matt Providence Dusky Pink

Duck Egg Blue









Matt Chalk White

29

jewsonkitchens.co.uk jewsonkitchens.co.uk

28

## **LUCIDO**


#### **££££**

The stunning Lucido is available in a range of gloss, matt and painted finishes which can be mixed and matched. It creates the most elegant of kitchens when paired with our ultra-modern handles and accessories.

#### Door spec:

18mm matt or painted/lacquered timber effect MDF.





#### Lucido Colours



Matt Dark Walnut Rustic Oak



Matt

Anthracite





Dusk Grey



Gloss Gloss

White Pearl Grey

jewsonkitchens.co.uk jewsonkitchens.co.uk

## **LUCIDO PAINT TO ORDER**

#### **££££**

With its stylish matt painted finish, this kitchen is a true design piece. From duck egg blue to cobble grey, each colour has been carefully selected to ensure they fit perfectly in the most contemporary of rooms.

Door spec:

18mm matt painted MDF.





33

#### Lucido PTO Colours



## **GENEVA**

#### **££££**

Introducing shades of greys and neutrals into your kitchen effortlessly creates a contemporary classic. Pair with a bold accent wall or splashback for an ultra-modern impression whilst keeping the feelings of luxury and comfort.

Door spec:

19mm gloss painted MFC.





35

#### Geneva Colours







Ice Anthracite Ice Platinum Ice Cashmere Ice Ivory









Gloss Ice White

## **METRA**

#### **££££**

Metra blends the clean lines of an integrated handle with a wide range of our contemporary finishes to add modernist style and quiet sophistication to a room – perfect for an adaptable space that can act as both an escape and a hub of social activity.

Door spec:

18mm PVC edged MFC.



#### Berlin Colours



Indigo



Cobble Grey Concrete











Grey Walnut



#### Lisbon Colours

Lisbon Matt









For patio doors, please see page 125

Porcelain

#### Madrid Colours



Nordic Blue



Madrid



Madrid Madrid

Grey Driftwood Light Driftwood

#### Handles







Matt Brass Straight

Aluminium Straight Handle

jewsonkitchens.co.uk 36

jewsonkitchens.co.uk

## **METRA**

#### **££££**

Whether you opt for the sleek chrome wave or the defined architectural style of the black trim, Metra's integrated handles showcase the Lucido and Geneva doors without interruption, for a practical and stylish finish.

Door spec:

Metra Geneva: 19mm gloss painted MFC.

Metra Lucido: 18mm matt or painted/lacquered timber effect MDF.



#### Geneva Colours





















#### Lucido Colours





Dark Walnut Rustic Oak



For cooking appliances, please see page 84









Lucido Gloss Lucido Gloss Pearl Grey

#### Handles

Handle

For kitchen sinks, please see page 102







Aluminium Straight Handle



## LISBON

££££

Create a truly calm, relaxed tone in the kitchen by choosing the textured finish of Lisbon. The tones of these kitchens can be mixed and matched perfectly and are a great alternative to a pure white finish.

Door spec:

18mm PVC edged MFC.





#### Lisbon Colours







Matt Cobble Matt Cashmere Matt Porcelain Grey Grained Grained

## **BERLIN**

#### ££££

Named after the capital of cool, Berlin is our most urban range yet. Offered in a palette of on-trend greys in a blend of industrial and natural styles, this kitchen would be at home anywhere from new builds to warehouse conversions.

Door spec:

18mm PVC edged MFC.





#### Berlin Colours













Grey Walnut

## **MADRID**

££££

In an aquatic palette of greys and turquoise, Madrid creates a cool, fresh urban style.

Mix and match the doors and team them with minimalist chrome, steel or contrasting black handles for chic simplicity.

Door spec:

18mm PVC edged MFC.





#### Madrid Colours









Nordic Blue Platinum

Grey Driftwood Light Driftwood

## CLASSIC

The pure elegance of our Classic collection incorporates the very best of shaker and traditional styles. The simplicity of shaker design has inspired craftsmen for generations while the ornate detailing on our traditional ranges defies the years. Available in a palette of carefully chosen colours, you can opt for fresher colours for a modern twist or true classics for a timeless kitchen.

- 48 RUTLAND
- 50 RYE
- 52 WINSLOW
- 54 ROCHESTER
- 56 STRATHMORE
- 58 GLENDALE
- 60 LYMINGTON
- 62 LONGFORD
- 64 CLIFTON
- 66 HEREFORD



## **RUTLAND PAINT TO ORDER**

#### **££££**

Our classic in-frame cabinetry range, Rutland, makes the ultimate statement of elegance. With painted timber doors set in an ash veneer painted frame, it is simply stunning. The large range of curved and feature cabinets and the paint-to-order colour palette allow you to create a unique design suited to the heart of your home.

Door spec:

22mm ash veneers.





#### Rutland PTO Colours



Black































Duck Egg Blue















Matt

Chalk White



## **RYE PAINT TO ORDER**

#### **££££**

Inspired by the simple beauty of shaker design, Rye proves that less is definitely more. Uncluttered, unadorned and absolutely unforgettable, the clean and crisp lines provide a calm and serene centre to your home. This contemporary take on a classic design creates a clean canvas for all your accessories and finishing touches.

Door spec:

20mm ash veneers.





#### Rye PTO Colours











Bottle Green Indigo









Cobble Grey Clay































Dove Grey





Matt Chalk White

jewsonkitchens.co.uk

jewsonkitchens.co.uk

51

Black

## **WINSLOW PAINT TO ORDER**

#### **££££**

With delicately embellished rails and stiles, traditional craftsman v-grooves and the subtle wood grain of real ash, this five-piece beaded shaker door creates a refined classic style.

Door spec:

20mm ash veneers.





#### Winslow PTO Colours



Black

52

















Matt

















Matt Duck Egg Blue







Matt



Skylon Grey Dove Grey







Matt



Matt Chalk White

53


## **ROCHESTER PAINT TO ORDER**

#### **££££**

The detailed panel of the Rochester design creates a uniquely timeless kitchen. Available in a wide range of paint-to-order colours, allowing you to create a stunning kitchen tailored perfectly to your taste.

Door spec:

20mm ash veneers.





#### Rochester PTO Colours



Black





























Matt





Duck Egg Blue

















jewsonkitchens.co.uk

jewsonkitchens.co.uk

## **STRATHMORE**

#### **££££**

Strathmore lets the everlasting beauty of oak breathe fresh inspiration into the heart of any home. The sleek, angular styling combined with the rich, honeyed tones of blonde oak create a warm, contemporary space. Add well-lit glass wall units for contrasting focus on favourite accessories.

#### Door spec:

20mm veneered oak frame with oak centre panel.





Strathmore Colour



Oak

## **GLENDALE**

#### **££££**

From the subtle chamfer of the frame on the doors to the ash grained detail, Glendale exudes understated shaker elegance. The breadth of colours in the range allow you to opt for a classic look or create a dramatic centrepiece with a bolder colour.

#### Door spec:

18mm painted foil-wrapped grained MDF.





#### Glendale Colour



lvory

#### Glendale PTO Colours



Black











Cobble Grey Clay









Matt

Atlantic Green Cooks Blue



Providence



Dusky Pink









Duck Egg Blue Platinum













Matt Chalk White

jewsonkitchens.co.uk

## LYMINGTON

**££££** 

The clean lines and nautical palette of this one-piece shaker door create an informal sophistication reminiscent of classic coastal style. Use feature plate racks and open cabinets for relaxed, open-plan organisation.

Door spec:

19mm matt painted MDF one-piece shaker.





Lymington Colours



## **LONGFORD**


**££££** 

The palette may be muted but the attractions of this beautiful kitchen are certainly not. Whether you choose graceful curves or the linear style of the diagonal corner larder, there are choices aplenty to give your kitchen a spacious, luxurious feel.

Door spec:

62

22mm foil-wrapped MDF.





Longford Colours



## **CLIFTON**

££££

The simple beauty of the classic shaker look perfectly complements this subtle ivory colour. The result is a fresh contemporary kitchen with a welcoming embrace.

Team with Longford feature units for warm, neutral tones.

Door spec:

22mm foil-wrapped MDF.





Clifton Colour



ivory

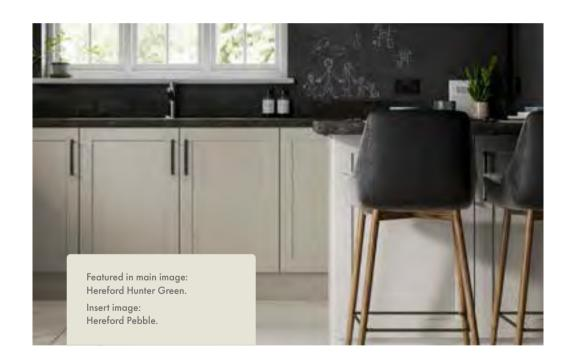
## **HEREFORD**

££££

With slim rails and stiles, and opulent on trend colours, this modern shaker door creates some serious impact. The smooth PVC finish is practical for everyday family life, so you can have function without compromising style.

Door spec:

19mm PVC wrapped MFC.





#### Hereford Colours








Charcoal Hunter Green Pebble

### **MODERN DOORS**



Baden Trend Gloss Dusk Grey



Matt Anthracite



Baden Ice

Baden Form

Matt Concrete

Gloss Cashmere

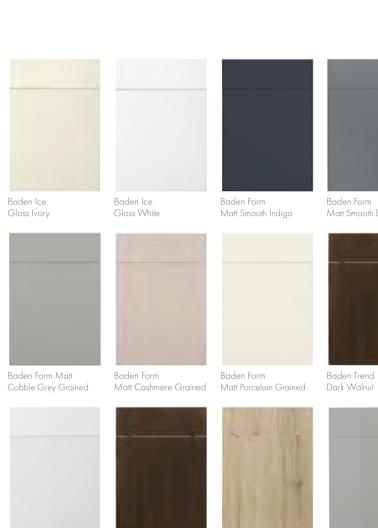


Baden Avant PTO

Matt Bottle Green

Baden Ice

Gloss Ivory



Baden Avant

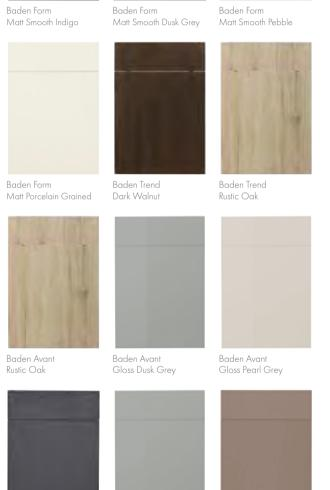
Dark Walnut

Baden Avant PTO

Matt Black

Baden Avant PTO

Matt Anthracite



Baden Avant PTO

Matt Cobble Grey

Baden Avant PTO

Matt Clay





Matt Chalk White

Matt Ivory



Baden Avant

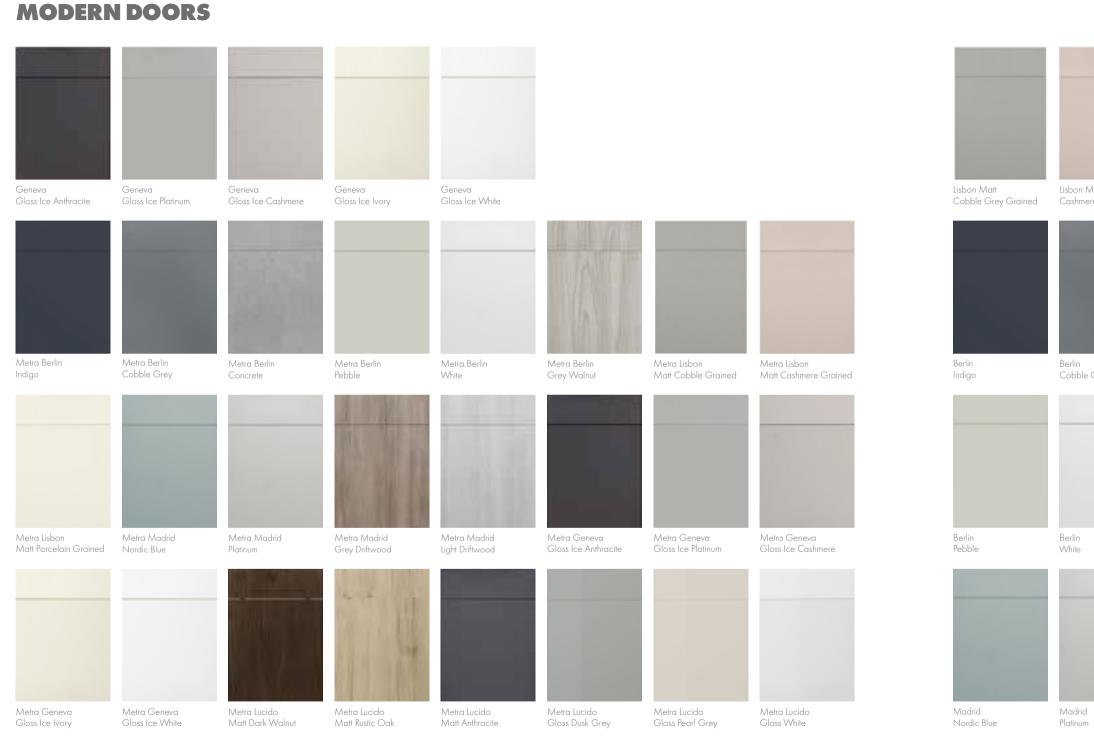
Gloss Pure White

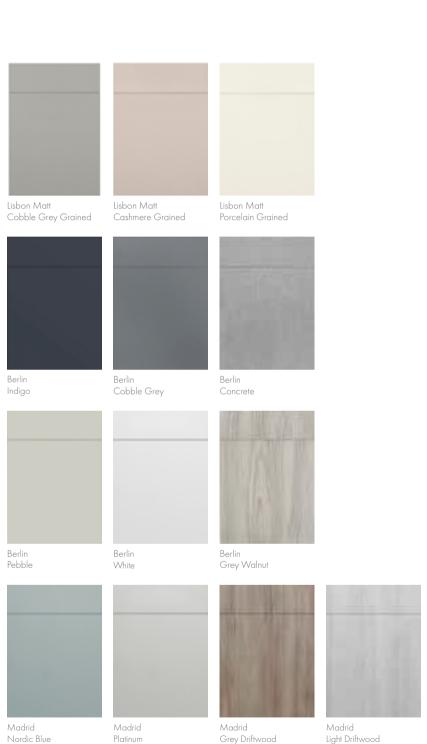
71

#### **MODERN DOORS**











### **CLASSIC DOORS**



Matt Black



Rutland PTO Matt Anthracite



Rutland PTO Matt Bottle Green



Rutland PTO Matt Cobble Grey



Rutland PTO Rutland PTO Matt Clay Matt Atlantic Green



Rutland PTO Matt Cooks Blue



Rutland PTO

Matt Indigo

Rutland PTO Matt Providence Blue



Rutland PTO Matt Dusky Pink



Rutland PTO Matt Sage



Rutland PTO Matt Cashmere



Rutland PTO Matt Duck Egg Blue



Rutland PTO Matt Platinum



Rutland PTO Matt Pearl Grey



Rutland PTO Matt Skylon Grey

74



Rutland PTO Matt Dove Grey



Rutland PTO Matt Stone



Rutland PTO



Rutland PTO Matt Chalk White





Rye PTO Matt Black



Rye PTO Matt Anthracite

Rye PTO

Rye PTO

Matt Stone

Matt Atlantic Green



Rye PTO Bottle Green




Rye PTO Matt Indigo



Rye PTO Matt Cobble Grey



Rye PTO



Matt Providence Blue









Rye PTO

Matt Dove Grey

Rye PTO

Matt Cooks Blue











Matt Ivory



Rye PTO

Rye PTO

Matt Chalk White

## **CLASSIC DOORS**



Matt Black



Winslow PTO Matt Anthracite



Winslow PTO Matt Bottle Green

Matt Indigo




Winslow PTO Matt Cobble Grey



Winslow PTO Matt Clay



Matt Cooks Blue



Winslow PTO Matt Dusky Pink



Winslow PTO Matt Sage



Winslow PTO

Matt Cashmere



Winslow PTO Matt Duck Egg Blue



Matt Providence Blue

Winslow PTO Matt Platinum



Winslow PTO Matt Pearl Grey



Winslow PTO Winslow PTO Matt Skylon Grey Matt Dove Grey



Winslow PTO Matt Stone



Winslow PTO Matt Ivory



Winslow PTO Matt Chalk White





Matt Black



Matt Anthracite



Bottle Green



Rochester PTO Matt Indigo



Matt Cobble Grey



Rochester PTO Matt Clay



Rochester PTO Matt Atlantic Green



Rochester PTO Matt Cooks Blue



Rochester PTO Matt Providence Blue





Rochester PTO Matt Sage



Rochester PTO Matt Cashmere



Rochester PTO Matt Duck Egg Blue



Rochester PTO Matt Platinum



Rochester PTO Matt Pearl Grey



Rochester PTO Matt Skylon Grey



Matt Stone

Rochester PTO Matt Dove Grey





Matt Chalk White

### **CLASSIC DOORS**



Matt Ivory



Glendale PTO Matt Black



Glendale PTO Matt Anthracite



Glendale PTO Matt Indigo



Glendale PTO Matt Cobble Grey



Glendale PTO Matt Clay



Glendale PTO Matt Atlantic Green



Glendale PTO

Matt Bottle Green

Glendale PTO Matt Cooks Blue



Glendale PTO Matt Providence Blue



Glendale PTO Matt Dusky Pink





Glendale PTO Glendale PTO Matt Pearl Grey Matt Skylon Grey



Glendale PTO Matt Cashmere

Glendale PTO

Matt Dove Grey





Glendale PTO Matt Stone



Glendale PTO Matt Chalk White





Strathmore Oak



lvory



Indigo



Lymington Providence Blue



Lymington Pearl Grey



Lymington Chalk White



Longford Cobble Grey



Longford Sage



Longford Platinum





Hereford Charcoal



Hereford Hunter Green



Hereford Pebble



### BY DESIGN HANDLES



Polished Chrome D Handle HPK448 Centres: 160mm



Chrome Swept D Handle HPK438 Centres: 160mm





Rialto Stainless Steel Handle HPK712 Centres: 160mm



Stainless Steel Barrel D Handle HPK630 Centres: 160mm



Matt Nickel Square D Handle HPK644 Centres: 160mm



Gloss Black Square Handle HPK797 Centres: 160mm



Modern Bright Chrome Traditional Chrome Bridge Handle D Handle (also in Satin Nickel) HPK752 HPK650 (HPK720) Centres: 128mm Centres: 128mm



Square Chrome Bar Handle HPK634 Centres: 192mm



Chrome Knob HPK816



Chrome Cup Handle HPK 81.5 Centres: 64mm



Matt Brass Pull Handle HPK852 (small) HPK851 (large) Centres: 64mm/160mm



Matt Brass D Handle HPK811 Centres: 160mm



Patterned Gunmetal Bar Handle HPK734/5 Centres: 160mm/320mm



Vintage Matt Black & Copper Bar Handle HPK727 Centres: 160mm



Matt Black Knurled Bar Handle HPK809 Centres: 160mm



Matt Black

HPK870

Santio Handle

Centres: 160mm

Matt Black Parol Handle HPK868 Centres: 160mm



Vintage Nickel

Pewter Handle

Centres: 160mm

HPK629

Matt Black Barrington D Handle with Backplate HPK877 Centres: 160mm



Matt Black Barrington Knob Handle with Backplate HPK875 34mm Knob & 160mm Backplate



Matt Brass Cup D Handle HPK 8.54 Centres: 64mm



Matt Brass Arched Bridge Handle HPK859 Centres: 160mm



Brushed Brass Knob Burbridge Brushed HPK853 Brass D Handle HPK736 Centres: 128mm



Brass Barrington D Handle with Backplate HPK876 Centres: 160mm



Brass Momo Barrington Cup Handle HPK872 Centres: 64mm



Brass Barrington Knob Handle with Backplate HPK874 34mm Knob & 160mm Backplate



Matt Black Momo Barrington Cup Handle HPK873 Centres: 64mm



Matt Black Sculptured D Handle HPK810 Centres: 160mm



Matt Black Pull Handle HPK850 (small) HPK849 (large) Centres: 64mm/160mm



Matt Black Cup Handle HPK813 Centres: 64mm



Matt Black Knob

HPK814

HPK731

Centres: 96mm

Square Bar Polished

Centres: 96mm/320mm

Chrome Handle

HPK493/4

Pull Handle HPK728



Graphite Osaka Centres: 96mm



Graphite Osaka Pull Handle HPK729 Centres: 160mm



Matt Brass Slim Square Handle HPK858 Centres: 160mm

Traditional Antique Copper



Matt Brass Square Handle HPK860 Centres: 160mm



Burbridge Brushed Brass Knob HPK737



Aged Brass Effect D Handle Cup Handle HPK753 HPK750 Centres: 128mm Centres: 64mm



Aged Brass Effect Aged Brass Effect Knob HPK739



Brushed Copper Bridge Handle HPK792 Centres: 160mm



D Handle HPK346 Centres: 160mm



Satin Nickel Bow Handle HPK434 Centres: 128/224mm



Pull Handle

Centres: 320mm

Satin Nickel Grooved

Bow Handle

Centres: 160mm

HPK465

HPK730

Rose Gold Santio Handle HPK871 Centres: 160mm

Chrome & Satin

Nickel Handle

Centres: 160mm

HPK674



Rose Gold Parol Handle

HPK869

Centres: 160mm

Nickel Arched

Centres: 160mm

D Handle

HPK472



Copper Osaka Pull Handle



Copper Osaka Pull Handle HPK732 Centres: 160mm

Satin Nickel

Cup Handle

Centres: 64mm

HPK847





Satin Nickel Knob Handle

HPK848



Copper Osaka Pull Handle HPK733 Centres: 320mm



Iron D Handle HPK330 Centres: 96mm

D Handle

HPK785

Centres: 128mm



Traditional Antique

Copper Knob

HPK784

Natural Iron Fluted Knob & Backplate HPK464



Aged Copper Sulky D Handle HPK751 Centres: 128mm



Pewter Lamont D Handle HPK600 Centres: 96mm



Pewter Lamont

Centres: 64mm

Cup Handle

HPK638

Cone Copper Antique Copper D Handle D Handle HPK742 HPK754 Centres: 160mm Centres: 160mm



Stainless Steel Jupiter Knob HPK637



Brushed Bronze Arched Bridge Handle HPK796 Centres: 160mm



Bronze Knob

81

HPK808

HPK718



jewsonkitchens.co.uk jewsonkitchens.co.uk

# CUSTOMISE YOUR KITCHEN

Whether you want copper sinks to match the cabinet handles, or splashbacks and flooring to contrast with the doors, these details will complete your kitchen and elevate the whole design.

- 84 COOKING APPLIANCES
- 92 REFRIGERATION
- 94 DISHWASHING & LAUNDRY
- 96 TECHNOLOGY
- 98 LIGHTING
- 100 STORAGE
- 102 SINKS & TAPS
- 106 WORKTOPS
- 118 WALL TILES
- 120 FLOOR TILES
- 122 FLOORING
- 124 ROOF WINDOWS & PATIO DOORS





### **SMART APPLIANCES**

**Home Connect** Allows you to control your appliances remotely. Let nothing get in the way of your cooking ideas with innovative appliances.

### **OVEN FEATURES**

**Slide&Hide®** The only oven door that slides away under the main cavity, giving you more space in your kitchen allowing easier access to baste, taste and monitor for even tastier results.

**CircoTherm**® Hot air technology ovens can cook up to four dishes across different levels and everything will come out tasting as it should. Precise and even cooking has never been easier.

**Pyrolytic Self-cleaning** This function does the hard work for you so cleaning up those little spills won't eat into your dining time. From bubbled over cheese to sizzling joints of meat, spatter and spillages are turned to dust so you can effortlessly wipe away any residue once the oven has cooled.

**EasyClean®** The quick and easy option for day-to-day maintenance.

#### **HOB FEATURES**

**CombiZone** Allows you to combine zones for a larger cooking area.

**FlexZone** Heats your pans wherever you place them on the hob.

FryingSensor Ensures nothing burns while PowerMove allows complete control over temperatures to boil, simmer or keep warm as required.

#### **HOOD FEATURES**

**LED Illumination** Clear illumination whilst cooking thanks to the energy-saving LED lights.

**Intensive Setting** Adjusts extraction speed as steam gets intense.

**TouchControl** Adjustments can be easily made with just one finger.









N50 Single Oven Slide&Hide® with CircoTherm®, pyrolytic and EasyClean programmes and Home Connect B6ACH7HH0B



N70 4 Ring Gas Hob Cast iron pan supports FlameSelect - 9 precise adjustments and flame failure safety device T26DS49N



**N30 Curved Wall-mounted Hood** Glass and stainless steel CleanAir technology High odour reduction D64ABCONOB 60cm D94ABCONOB 90cm



N50 Double Oven CircoTherm® oven with energy-saving EasyClean® Retractable controls U1ACE2HN0B

N50 4 Zone Induction Hob

TouchControl, 17 power levels,

power boost, quick start and

Plug & Play installation

childproof lock

T36FB41X0



N70 Pyrolytic Single Oven Slide&Hide® oven with CircoTherm® and pyrolytic self-cleaning B57CR22NOB



N70 Compact Oven & Microwave Reduce cooking times by up to 50% Combine with warming drawer (N 17HH 10N) to use side-by-side with a single oven C17MR02N0B



N70 5 Zone Induction Hob CombiZone, touch control, 17 power levels, power boost,quick start, timer and childproof lock T48FD23X2



N50 4 Zone Vented Induction Hob Touch Control, power boost, high extraction rate, reduced noise, space-saving installation, auick start, timer and childproof lock T48CB1AX2



N50 Box Wall-mounted Hood TouchControl CleanAir technology Intensive speed setting D64BHM1N0B 60cm D94BHM1N0B90cm



N50 Angled Wall-mounted Hood Black glass and stainless steel TouchControl and LED lighting Intensive speed setting D651HM1S0B 60cm D95IHM1S0B 90cm



N50 90cm Ceiling Hood Flush-mounted discreet design Hob-Hood control and remote control, quiet, powerful EfficientDrive 195CAQ6W0B

## **RANGE**master

### **COOKING APPLIANCES**

With a Rangemaster at the heart of the kitchen, your kitchen will always be the heart of your home. With the right mix of quality, performance, choice, features and design and over 700 options to choose from, it's no wonder you will find us in more homes than any other range cooker brand.

Rangemaster is the world's oldest range cooker manufacturer and we are proud to say that all of our 90, 100 and 110 range cookers are still manufactured at our British manufacturing plant, in Royal Leamington Spa, where the very first range cooker was built back in 1830.

Our ranges are available in:

Giving you instant and controllable heat that keeps food moist while roasting.

The most popular choice with the responsiveness of a gas hob and the flexibility and even heat of an electric oven.

### Induction

Fast, responsive and incredibly controllable while being highly energy efficient, with a wealth of safety features and easy clean surface.

### Ceramic

Impressive heat up times, responsive controls and a clean, seamless surface easy to maintain.

#### **60cm Ovens**

For all the benefits of a Rangemaster cooker, but in a smaller package, our 60cm free-standing cooker collection is the perfect solution.





Classic 60 Gas or ceramic Cream shown



Toledo+ 90 Dual fuel or induction lvory shown



Professional+ 60 Gas or ceramic Stainless Steel shown



Kitchener 90 Gas or dual fuel Black shown



Toledo+ 110 Dual fuel or induction Stainless Steel shown



Professional+ 90 Gas, ceramic, dual fuel or induction Black shown



**Professional Deluxe 100** Dual fuel Cranberry shown

GD- - GGGGG

Gas, ceramic, dual fuel or induction

Classic 100

Nexus 110

Slate shown

Dual fuel or induction

Cranberry shown



Classic Deluxe 110 Ceramic, dual fuel or induction Regal Blue with brass trim shown\*



Elise 110 Dual fuel or induction China Blue shown

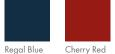


Professional Deluxe 110 Dual fuel or induction White shown

















Please note: not all ranges are available in all the colour options above. \*Chrome trim also available.





### **COOKING APPLIANCES**

Caple is a multi-award-winning brand with a portfolio of innovative products, with beautiful, functional and technological advances. Caple appliances are central to the concept of the contemporary kitchen.

If you are looking for effortless design and ingenuity, the Sense Premium built-in range has been manufactured to the highest specification and exceeds every style and performance expectation.

MotionHeat+ evenly distributes hot air around the oven cavity. It reaches the desired temperature rapidly and there is often no need to preheat, saving time and energy. Perfect for multi-level cooking without the transfer of flavours, achieving even results.









Caple Sense Single Oven
MotionHeat+ and turbo functions
Touch control and metal dials
Programmable timer
C2362



Stainless Steel Gas Hob
Auto ignition
Flame safety device
Auto-restart
C749G000 59cm 4 ring
C767G000 75cm 5 ring
C774G000 86cm 5 ring



Wall Chimney Hood
Black or stainless steel
Push button controls
3 speeds
CCH601 (SS/BK) 60cm
CCH901 (SS/BK) 90cm



Caple Sense Double Oven
MotionHeat+, turbo and
boost functions
Touch control
Programmable timer
C3371



Ceramic 4 Zone Hob Frameless black glass Zone lights Residual heat indicators C809C



Curved Glass Wall Hood
Black or stainless steel
Push button controls
3 speeds
CGC611 (SS/BK) 60cm
CGC711 (SS/BK) 70cm
CGC911 (SS/BK) 90cm



Caple Sense Single
Pyrolytic Oven
Stylish gunmetal and black glass
MotionHeat+, turbo and boost functions
Pyrolytic self-cleaning
C2403GM



Gas-On-Glass Hob
Auto ignition, flame safety device
and auto-restart.
Cast iron supports
C744G 58cm 4-ring
C944G 75cm 5-ring



Spirit Angled Glass Wall Hood Black or stainless steel Touch controls 3 speeds SP612(SS/BK) 60cm SP912(SS/BK) 90cm



Caple Sense Combi Compact
10 functions including fan oven,

turbo grill and microwave

CM 111

Warming Drawer WD 140BK Storage Drawer SD 140BK



4 Zone Induction Hob
Frameless, touch control black glass
10 power levels, boost, pause and timer
Pan detection and anti-overheat
C864i



Flush Downdraft Extractor Black, white or stainless steel Illuminated touch controls 4 speeds, boost and auto timer DD606BK 60cm DD911BK 90cm



### **COOKING APPLIANCES**

### LIFE TASTES EVEN BETTER WITH A BOSCH BUILT-IN OVEN

#### 3D Hot Air

Sleek and cool on the outside, Bosch built-in ovens feature 3D Hotair, distributing heat precisely on up to 3 levels so you can achieve perfect results on each level simultaneously.

### **Pyrolytic Cleaning**

At last, something in the kitchen that cleans itself. Cleaning your oven can be a tough job but there's no need to spend hours scraping away any more. Bosch have created ovens that clean themselves so they do all all the hard work while you get on with life.

#### SAVE TIME AND ENERGY WITH A BOSCH BUILT-IN INDUCTION HOB

**TouchControl** will get you frying and boiling even faster. with a selection of innovative functions.

QuickStart tells the hob which cooking zone the pan is on, so you just have to choose the temperature.

**PowerBoost** gives your hob up to 50% more power for faster heating. With an easy wipe clean surface, it's not just induction cooking that's energy saving.

#### CLEAN AIR AT YOUR FINGERTIPS WITH A BOSCH BUILT-IN HOOD.

Bosch have developed a range of low-noise, powerful hoods to make sure your kitchen has the perfect cooking environment.

**TouchSelect** offers quick and easy control. And with an extraction rate of 700 m<sup>3</sup>/h, you'll be enjoying clean air in no time, no matter how large the room.










Serie 2 Single Oven with 3D Hotair - cook on 3 levels at the same time 4 functions HHF113BROB




Serie 2 Electric Hob 4 zone Quick-Therm hob with variable 9-stage power settings for each zone Tough and easy-to-clean glass surface PKE611 CA1E



**Serie 2 Chimney Hood** Slimline design with push button controls 3 power levels Dishwasher safe metal grease filter DWQ64BC50B



with 3D Hotair, Pyrolytic cleaning, 7 functions and 10 autopilot programmes 5-year warranty HBS573BSOB



Serie 2 Double Oven Main Oven: 2 functions including 3D Hotair, EcoClean coating Top oven: 3 grill and oven functions MHA133BROB



Serie 2 Built Under Double Oven Main Oven: 4 functions including 3D Hotair, conventional oven and grill Top oven: 3 grill and oven functions NBS 113BROB



Serie 4 Induction Hob TouchControl with 17 settings. plus PowerBoost: up to 50% more power for faster cooking Plug & Play installation PUE611BF1B



**Serie 4 Induction Hob** TouchControl with 17 settings. plus PowerBoost: up to 50% more power for faster cooking 5-year warranty PIE651BB1E



Cast iron pan supports Front-mounted controls with

Practical, durable stainless steel

flame safety device

PGP6B5B90

Serie 4 Angled Glass Hood Black glass and stainless steel TouchControl 3 power levels and intensive setting 5-year warranty DWK67CM60B





### **REFRIGERATION**

Your fridge is the one appliance that you use all day, every day, so choosing the right refrigeration for your lifestyle is essential to a good working kitchen. Considerations like capacity, location, style and energy efficiency will all have a bearing on your decision, but our wide range of integrated and feature appliances will ensure you can select the right one.



### caple



**30cm Undercounter Wine Cooler** Consistent temperature Touch control, LED display, LED lighting Stainless Steel, Gunmetal or Black Glass

Wi3125/Wi3125GM/Wi3126

## caple



**60cm Undercounter Wine Cooler** Single or dual temperature zones Touch control, LED display, LED lighting Stainless Steel, Gunmetal or Black Glass WI6143/WI6142 (single) WI6135GM/WI6135/WI6136 (dual)

### caple



**Built-Under Freezer** Adjustable thermostat Manual defrost F for energy RBF5

### caple



**Built-Under Larder Fridge** With auto defrost F for energy RBL5

**DEFF** 



**N50 Built-In Freezer** Temperature warning system SuperFreeze for new items F for energy G4344XFF0G



N50 Built-In Fridge FreshSafe temperature control Larger capacity F for energy K4316XFF0G

### **BOSCH**



Bosch Serie 6 Single Door Fridge with VitaFresh Plus, SuperCool, TouchControl and 5-year warranty E for energy KIR81 AFEOG

### **BOSCH**



Bosch Serie 6 Single Door Freezer with NoFrost technology, FreshSense, BigBox drawers, net 211 litre capacity F for energy GIN81 AEFOG

### (e caple



In-Column Integrated Freezer Frost free and super freeze Electronic controls F for energy RIF 1796

### (= caple



In-Column **Integrated Fridge** Auto defrost and super cool Electronic controls E for energy RIL1796



N50 Integrated 50:50 Fridge-Freezer FreshSafe temperature control Big Box bulky item storage F for energy KI5852SF0G

### RANGEMaster



French Door Fridge-Freezer

Frost free, super freeze, super cool, holiday and eco modes G for energy RDXD Stainless Steel shown Also in Black, Dark Inox and Ivory







Easy adjustable upper basket Delay timer: 3, 6 or 9 hour





45cm N50 Dishwasher InfoLight tells you when it's on HomeConnect: control remotely, 9 place, 46dB, F for energy S875HKX20G



Serie 2 45cm Dishwasher HomeConnect wifi controls AquaMix glass protection 9 place, 48dB E for energy SPV2HKX39G





60cm Dishwasher Easy adjustable upper basket Delay timer: 3, 6 or 9 hour 49dB(A) E for energy Di632-2



60cm N30 Dishwasher Flexible loading racks and adjustable rails InfoLight tells you when it's on 52dB, F for energy S511A50X1G

**BOSCH** 

45cm Dishwasher

49dB

Di482

D for energy



Serie 6 60cm Dishwasher HomeConnect smart appliance Extra Clean Zone and PerfectDry 14 place, 44dB C for energy SMD6ZCX60G

( caple



**Integrated Washing Machine** 8kg capacity 15 minute fast wash 78dB(A) B for energy WMi3006



**Integrated Washing Machine** 8kg capacity SpeedPerfect reduces washing time 41 dB/66dB C for energy W543BX1GB

(A) BOSCH



Serie 8 Washing Machine 8kg capacity EcoSilence drive with 10-year warranty 41 dB/66dB C for energy WIW28501 GB



### caple



#### Built-in Bean To Cup Coffee Machine

Grinds beans to preferred texture.

Programmes for variable size, strength,
milk/foam volume, steam temperature.

Timer setting makes your drinks at a set time.

CM465000

### rangemaster



### Geo Trend 4-in-1 Tap

Dispenses hot, cold, 98° and filtered water Smart, safe and efficient with Child Safe HotFob™ and anti-scale technology. GEO4



#### N90 Slide&Hide® Combi Oven

Features CircoTherm® hot air, FullSteam® sous-vide cooking and MultiPoint meat probe. HomeConnect controls the oven via Wi-Fi.
B48FT78HOB

### HÄFELE



#### Wireless Phone Charger

Charge smartphones and tablets without being tethered. Recess mounted for minimal surface disruption. Can be installed into any worksurface. HAFE0442

### caple



#### In-column Triple Zone Wine Cabinet

Three independent zones store up to 89 bottles of wine and champagne. Easy slide shelves and vibration-free motor ensure wine remains in perfect condition. WC 1796

### **VELUX**°



### **INTEGRA®, NETATMO & ACTIVE**

NETATMO smart sensors monitor temperature, humidity and CO<sub>2</sub> and automatically adjust VELUX INTEGRA roof windows, blinds and shutters for a healthier indoor climate. VELUX ACTIVE can also operate your INTEGRA products from your smartphone or tablet device as well as being compatible with Apple HomeKit.

### LIGHTING

Gone is the neon strip light that adorned every kitchen ceiling.

Today's kitchens aren't complete without varied lighting selected to create specific zones. Well-lit worksurfaces will aid your culinary masterpieces while feature lights can be positioned to provide a relaxed, ambient dining area. Plinth lights elevate the design of your new kitchen to sophisticated heights.











Oberon Medium Ceiling Pendant Clear HAFE0499

### HÄFELE



**Oberon Medium** 

Ceiling Pendant
Copper HAFE0500
Transparent Chrome HAFE0501



Jewel Three Light Ceiling Bar Pendant Polished Chrome HAFE0502



Eclipse Five Light
Ceiling Bar Pendant
Chrome HAFE0497
Copper HAFE0498





Mico Diffused LED Downlight Nickel/Natural White MICONI

### Sensio°



HD Square light
Cool White LEDSQSURFHDI
Warm White LEDSQSURHDWW

## **(**e caple



**Aviano Diffused LED Downlight** Nickel/Natural White AVIANO

### sensio\*



HD Delta light
On/off touch sensor
Cool White LEDDELTAHDS
Warm White LEDDELTAHDSWW

### sensio



LED SLS Connex Strip Light available in: 270mm LEDSTRIP27WW 396mm LEDSTRIP39WW 524mm LEDSTRIP52WW

623mm LEDSTRIP62WW

### HAFELE



**LED Flexible Strip Light**5000 mm length with 300 LEDs for decorative installation purposes.
Includes flexible strip light, 1x 30W driver and mains lead.

HAFE0447/8

### sensio



Quadra Under Cabinet Light with or without sensor Cool White LEDUCACW Warm White LEDUCAWW

#### Sensio" furniture lighting solutions



Plinth Light
Cool White LEDSQPLINTCW
Warm White LEDSQPLINTWW

### **STORAGE**

Whether you opt for open plate racks and basket drawers, or conceal wire works with a seamless bank of larder doors; you can keep your favourite crocks, pots and all of your store cupboard staples well organised and accessible with the right storage choices.



### HAFELE



**Ninka Connect Drawer Insert** Flexible layouts for 600+ drawers HAFE0430

### HÄFELE



Ninka Cuisio Drawer Insert Modular layout for flexible storage HAFE0406-HAFE0427

### Symphony<sup>a</sup>



**Atira Timber Drawer Insert** With knife block Anthracite shown DRWTACC4

Symphony<sup>a</sup>



Atira Timber **Drawer Insert** With spice and roll dispenser Grey shown DRWTACC14

### caple



**Individual Chrome** Pull-out Organiser for 300, 400, 500 and 600 cabinets BS300/400/500/600

### Symphony\*



**Aluminium Pan Drawer** Organisers Available 500-1000mm DW47ORG

### Symphony\*



**Atira Timber Plate Stack** Available in 500–1000mm PDPLATESTK





Larder Pull-out 300, 400 and 500mm Chrome and anthracite LUBASK/PLBASK

### caple



Recycling Pull-out Bins BIN64L

### Symphony\*



**Door Mounted Recycle Bin** 19L, 12L and 9L compartments RECYCLEBIN



**LeMans Corner Pull-out** 400, 450, 500 and 600mm Chrome and anthracite LEMANSCU

### RANGEMaster Sinks & Taps


### **SINKS & TAPS**

All Rangemaster stainless steel sinks are manufactured with Micro-Sheen™ for a lustrous finish. From the traditional to the contemporary, you'll find the perfect combination to complement your kitchen.

Igneous granite sinks have been specifically developed for extreme scratch resistance and incredible resilience to high temperatures. Incorporating 80% quartz particles mixed with acrylic, this material provides an excellent inherent strength and stands up well to UV damage. These sinks are available in a range of colours including crystal white, stone, dove grey and ash black.

Rangemaster ceramic sinks are fashioned from fireclay, fired at extremely high temperatures to provide superior strength with a stunning high-gloss finish. The range includes inset and undermount sinks as well as traditional Belfast models, and selected items are now also available in the latest Anthracite finish.

Rangemaster taps can operate on as little as 0.2 bar pressure, from everyday essentials like Aquavibe to the stylish Intense tap. Available in on-trend finishes like brushed copper and matt black, there are many options to suit your kitchen. The Aquatrend comes in chrome or brushed finishes, in single and dual lever formats, with or without a pull-out spray option.







Glendale **Stainless Steel Sink** 

Single bowl inset sink with drainer 1.5 bowl available GL9501



**Mayon Granite Sink** 

**Portland Ceramic Sink** 

**Aquavibe Dual Lever** 

Mono Mixer

Chrome finish

TVB1(CM/BF)

1.5 bowl available

CPI 10101 WH

Single bowl inset sink with drainer

Ultra compact inset sink in Dove Grey Other finishes and sizes available MAY690



Oakland **Stainless Steel Sink** 

1.5 bowl inset sink with drainer Single bowl available OL9852



**Andesite Granite Sink** 

Single bowl inset sink in Ash Black Other finishes and sizes available AND 10.51



**Paragon Granite Sink** 

1.5 undermount sink in Crystal White Other finishes and sizes available PAR3115



Atlantic Classic Stainless Steel Sink

Classic undermount sink Other formats available UB40



Atlantic Kube **Stainless Steel Sink** 

Undermount 1.5 bowl sink Other formats available KUB3418



**Amethyst Granite Sink** 

1.5 bowl inset sink in Dove Grey Other finishes and sizes available AME 10.52



**Austell Ceramic Sink** 

1.5 bowl inset sink with drainer Sinale bowl available CAU 10102WH

0 0



**Monorise Dual Lever** Mono Mixer

Chrome or Brushed finish TMR1(CM/BF)



Classic Belfast Ceramic Sink

White fireclay sit-on sink Weir overflow CCBL595WH



**Intense Dual Lever** Mono Mixer

Graphite, Brushed Copper, Matt Black, Brushed or Chrome finishes TID1(GR/BC/MB/BF/CM)



Farmhouse Belfast Ceramic Sink

Anthracite fireclay sit-on sink Weir overflow CFBL595AN



**Aquatrend Single Lever** Mono with Pull-out

Chrome, Brushed, Matt Black or Brushed Brass finishes TRE1SLPO (CM/BF/MB/BB)

# (e caple

### SINKS & TAPS

As practical as they are, the sinks and taps that you choose can also make a powerful design statement – today's choices are both fashionable and functional. Sinks in soft white ceramic, practical granite, luxurious glass or clean stainless steel. Taps from our design-led collection, for all tastes and budgets.

### **Stainless Steel Sinks**

Stainless steel has been the automatic choice for professional cooks over many years. Why not make it yours? It is tough, resilient and highly practical – and in this range of styles and shapes it looks sensational too. Choose from inset sinks with drainers or individual and multiple bowls.

### **Dual Control Taps**


Classic does not mean old fashioned. For many of us dual control taps are a matter of personal preference. Hot on the left, cold on the right. It's as simple as that.

### **Single Control Taps**

Single control or single lever taps have been with us for a long time now. It is testimony to their ease of use and adaptability to great design.









Dove Stainless Steel Sink
Single bowl inset sink with drainer
1.5 bowl available
DO 100SS



Veis Composite Sink
Single inset sink in Desert Sand
Other finishes and sizes available
VEI 100(DS/AN/PG/CW)



Wiltshire Ceramic Sink
Single inset sink with drainer
1.5 bowl available
WIL10000



Washington Dual Lever Mono Mixer Chrome or Brushed finish WAS4/CH / WAS4/BN



Mode Stainless Steel Sink
Inset or undermount
Copper, Gunmetal, Gold or Steel
MODE3415(CO/GM/GD/SS)



Steel Sink
Single or double
Gold or Steel
M/GD/SS)
Stainless Steel Belfast Sink
Single or double
Sit-on sink
BELSS/BEL2OSS



Axle Stainless Steel Sink
Inset or undermount with chopping
board and colander included
AXL50



Canis Composite Sink
1.5 bowl inset sink in Pebble Grey
Other finishes and sizes available
CAN150(PG/DS/AN/CW)



Leesti Composite Sink
Undermount sink in Anthracite
Other finishes and sizes available
LEE 150U(AN/PG/DS/CW)



Sotera Composite Sink
1.5 bowl inset sink in Crystal White
Other finishes and sizes available
SOT150(CW/DS/AN/PG)



Belfast Ceramic Sink White fireclay sit-on sink Weir overflow CPBSOOO



Ettra Ceramic Sink
1.5 bowl undermount sink
Single bowl available
ETT150UOO



Pemberley Ceramic Sink Sit-on sink Classic bow-fronted design PEMBERLEY



Avel Dual Lever Mono Mixer
Brushed Copper, Gunmetal,
Blackened Copper,
Stainless or Black Steel finish
AVE2(CO/GM/BK/SS/BS)



Putney Bridge Mixer
Antique Brass, Blackened Copper,
Polished or Stainless finish
PUTBRI(AB/BC/PS/SS)



Harlo Puriti Tap
Hot, cold and filter water
Gunmetal, Copper,
Stainless or Black Steel finish
HARPUR(GM/CO/SS/BS)

### **CHOOSING YOUR WORKTOP**

We understand that buying a worktop can be a daunting task, but your Design Consultant will help you make the best choice to suit your budget and lifestyle. We offer an extensive range of worktops from laminate to granite in all the latest designs and textures to cover all tastes and pockets. Make sure you ask your Design Consultant to see the full range available.

### Laminate

Laminate worktops are the most versatile, easy to maintain and affordable worksurface you can buy. Fabulous designs and stunning textures mean there is no compromise on style and quality with this incredibly versatile and practical material. Our range includes coordinating decorative panels and splashbacks.


### **Solid Wood**

Solid wood worktops are an investment in timeless quality and natural beauty.

Crafted from the finest quality hardwoods, you can always be confident about their durability. Pre-oiled oak worktops in clear or stained options provide a practical solution that minimises installation time and offers a chic colour palette.

### Compact & Solid Surfaced

We have a number stylish and durable options for those looking for a solid surface look without the expense, all of which can be installed by your kitchen fitter on site.













### **LAMINATE WORKTOPS**

There's a reason why 85% of new kitchens still use laminate worksurfaces. Fabulous designs and stunning textures available from all the leading brands provide style and quality within a budget, allowing you to stamp your personality on your new kitchen. It also boasts being hard wearing, easy to clean and scratch resistant. These worktops make incredibly realistic and durable substitutes for much more expensive surfaces, such as; granite, marble, stone, quartz or wood. It is often impossible to tell the difference between a laminate surface and the real thing.

Vista kitchen splashbacks make a great style statement behind a sink or hob area and offers a stunning and speedy alternative to tiles. Add a touch of panache to your kitchen with bold bright colours or geometric shapes.

### **Great Value**

No question, in terms of cost per metre, laminate worktops offer the best value for money.

### **Durable Material**

Laminate worktops are extremely hardwearing and highly resistant to scratches, cracks and stains.

### **Hygienic Properties**

Compared to other more expensive kitchen worktop materials, including hardwood timber and many stones, laminate is one of the most hygienic surfaces you can choose.

### **Vast Choice**

As a man-made material, laminate is available in an incredible range of colours and finishes, so you're bound to find a worktop to complement the style and colour scheme of your new kitchen.

### Low Maintenance

Laminate worktops require next to no looking after – a simple wipe with a cloth and some household cleaner is all that's needed to keep your worktop looking spick and span.

Visit one of our showrooms to see the full breadth of laminate worktops from Bushboard, Duropal and Formica.

## BY DESIGN

### **LAMINATE WORKTOPS**

Durable and with easy-clean technology, By Design laminate worktops are available in a selection of classic granite and timber style colours, on trend mineral, concrete and terrazzo style finishes and elegant modern metallics. In three formats, 40mm post-formed an PVC edged, slender profile 22mm PVC edged, and premium 40mm post-formed with a smart 4mm radius, the range is complemented with co-ordinating splashbacks and upstands. By Design worktops can be cut to the length required to minimise waste and provide a high quality finish and simpler installation.













# COMPACT & SOLID SURFACE WORKTOPS

Maia® designer worksurfaces are both stylish and durable, representing a truly innovative solid surface alternative to the high cost and inherent drawbacks of natural stone. With colours inspired by the very latest in kitchen designs, all Maia® worksurfaces are heat resistant, impenetrable to dust, dirt and bacteria and are very easy to clean. Available in a variety of modular options, there is no limit to the flexibility of Maia®'s comprehensive worksurface range.

Minerva® provides a practical and solid pure acrylic kitchen worksurface, manufactured using state-of-the-art technology. Delivering a luxurious appearance, cool pleasing touch and robust performance day in, day out. With a 10-year guarantee against manufacturing defects, style is not compromised for quality. Imperceptible, seamless joints with full design flexibility. Delivered ready for installation.

### Maxtop

Setting a new standard within the kitchen industry, Maxtop is Europe's leading manufacturer of modular quartz worktops. Made from solid quartz, Maxtop offers all the benefits of natural stone – strength, exceptional durability and a capacity to withstand high temperatures, along with a beautiful, stylish finish but at a more affordable cost. Unlike heavy stone worktops, Maxtop's unique honeycomb core makes it easier to handle and install.

### **Bushboard M-Stone**

This takes quartz worksurfaces to a new level, combining luxurious looks, excellent performance and affordability. Available in a perfectly formed palette of six popular colours, M-Stone will grace any contemporary, modern or traditional style of kitchen. It can be tailored on site to perfection, as the 20mm solid material is engineered to combine the beauty of stone with design freedom and installation ease. With no templating, waiting or fuss it's the future of quartz.

### **SOLID WOOD WORKTOPS**

### Tuscan

Crafted from the finest quality hardwoods, Tuscan Solid Wood Worksurfaces combine timeless elegance of timber with the durability of a high performance worktop. From the luxurious exotic tones of Walnut or Iroko to the modern classics of Oak and Country Beech, Tuscan worksurfaces provide a beautiful solution for both classic and contemporary interiors. In addition pre-oiled Oak worktops in clear or stained options provide a practical solution that minimises installation time and offers a chic colour palette.







### **DEKTON, SILESTONE & GRANITE WORKTOPS**

### **Dekton**

Introducing an exciting new product in a range of on-trend colours and finishes. Dekton employs ultra-compaction technology, similar to the metamorphic change in natural stone, creating a product with zero porosity, and lacking micro-defects and weak spots. With high flexural strength, it can be installed in thinner material over greater spans. It is entirely stain-proof and it never needs to be sealed, making it a low maintenance surface that is easier to clean and highly water-resistant. It also has the highest scratch resistance on the market so a slip of a knife won't damage Dekton but we'd recommend using cutting boards to protect your household utensils.


#### **Silestone**

As the market leading brand in quartz surfaces, Silestone offers beauty in a wide range of colours, extraordinary textures and outstanding properties. A compound made up of 90% natural quartz, it is extraordinarily hard and resilient. Silestone comes with the highest quality guaranteed: Cosentino offers its consumers a 25-year warranty on Silestone kitchen worktops as they operate with the most demanding quality controls during manufacture.

### Granite

The original luxury kitchen worksurface, granite is not only a naturally beautiful but a naturally very resilient material which is ideal for kitchens.

Each granite worktop is unique with the exact colouring and figuring not found in any other piece of stone so you can be sure that your worktop will be as individual as the rest of your home. Granite is resistant to scratching and can withstand temperature changes, but requires a little more maintenance than man-made surfaces. Regular cleaning and sealing helps to retain its beauty.







### **WALL TILES**

Select wall tiles that will add colour, texture or pattern to your kitchen to complete the look.

### Arles

A pretty collection of glazed wall tiles in a delicate palette of muted tones, suited to contemporary and classic styles. Arles is available in four plain colours and three melanges of mixed vintage decors.



Snow Décor 12 tile mix Silver Décor 12 tile mix Cream Décor 12 tile mix

### **Poitiers**

These slim brick tiles feature an undulating surface and glass-like glazes in on-trend colours like Azure Blue and Rose Pink for an opulent handcrafted look with a modern twist.



### **Metro Brick**

Classic bevelled brick tiles are as popular as ever. Add some creativity with contrasting grout, a band of contrasting colour tiles or an unusual tiling pattern.







### **FLOOR TILES**

Create a feature area with a bold pattern or opt for soothing tones with these great porcelains that mimic the natural hues of wood and stone – all with the robustness and minimal maintenance of floor tiles.

### Havana

A neutral take on the popular statement pattern tile. Use alone for an elegant feature or mix the designs and plains for a harlequin pattern in on-trend blues and greys.


















White Plain 223 x 223mm Grey Plain 223 x 223mm

### Aspenwood

The simplicity of timber's natural features are combined with functionality and durability in these glazed porcelain wood wall and floor tiles. Available in wide colour palette for modern and classic homes.



#### Pietra Pienza

With gorgeous detailing within the tile, Pietra Pienza recreates the subtle beauty of natural stone. Coordinate with mosaic splashbacks for a sophisticated finish.





Dark Grey 600×600/600×300mm 600×600/600×300mm

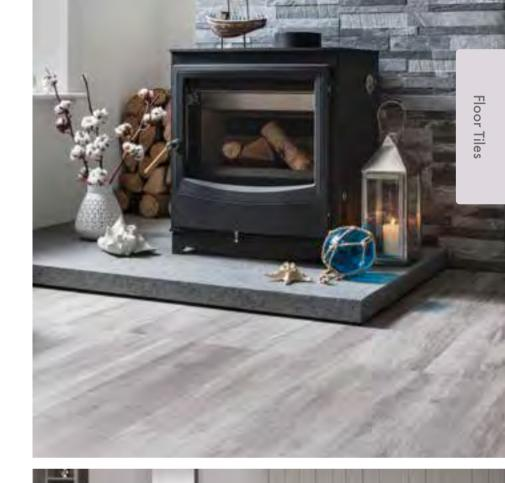
Anthracite







300 x 300mm





### **FLOORING**

### **Engineered Wood Flooring**

Our collection of engineered wood flooring offers a beautiful range of stunning surfaces and finishes to suit both traditional and contemporary kitchens. With a broad choice of surface textures, finishes and colours including fashionable greys, smoked oaks and herringbones, you can add your style and elegance to any interior.

### **Vinyl Flooring**

Vinyl flooring is the fastest growing flooring on the market. It offers a great alternative to traditional tiling, is quick and easy to install, durable and water resistant, so perfect for your dream kitchen.

With plenty of 'real wood' looks to choose from, Malmo™ Senses Registered Embossed luxury vinyl flooring replicates the look and feel of real wood like never before. With the texture perfectly in line with the visual pattern of the woodgrain, it combines the beauty of wood with the durability of vinyl.

Malmo™ luxury vinyl flooring offers a colour palette that includes classic oak through to on-trend greys and travertine and offers a high performing flooring option.

### Laminate Flooring

Offering laminate flooring for sophisticated tastes, our selection includes everything from designs that look and feel like a real hardwood floor to decorative tiles. Using the latest technology to create an authentic surface structure the range offers wood and tile effects across a spectrum of light to dark tones. Selected ranges also feature a moisture resistant system making them perfect for use in kitchens.









### **ROOF WINDOWS**

A healthy indoor climate with plenty of daylight and fresh air is essential to our well-being and comfort. We spend up to 90% of our time inside of buildings, whether at work or at home, but how often do we talk about the indoor climate?

VELUX® gives you a choice of daylight solutions for all room types and needs. This includes products for controlling daylight, heat and ventilation.

People usually think bi-fold doors will bring in enough daylight into their extension project. However, doors in an extension tend to be further away from your original room meaning natural daylight, even on the brightest of days, can't penetrate very far into your home which can make the original space feel gloomy. With VELUX roof windows you can bring daylight deeper into your home, making both your original space and your extension feel so much brighter.

### **Pitched Roof Extensions**

If you're extending a living or dining space, and you want it to be light and airy and have control at your fingertips, then VELUX INTEGRA® is the ideal choice. INTEGRA® is perfect for out of reach areas, opening and closing at the touch of a button and even includes a built-in rain sensor.

#### **Flat Roof Extensions**

The kitchen is the heart of the home, so you'll want to have plenty of daylight to create a bright and pleasant environment within your flat roof extension. The VELUX flat roof window range offers solutions from curved glass to flat glass, from 0° to 15°.



### **TIMBER PATIO DOORS**

Make an entrance with a wide range of timber patio doorsets from JELD-WEN. Our range offers versatility to meet the demands of the most challenging projects, and investing in good quality timber products means they will still look beautiful years after installation. Remember to select a product that enhances the property and keep a consistent theme throughout by choosing a design that complements other external woodwork, such as windows.

If space is restricted we have a wide range of standard sized doorsets to cater for all tastes and budgets, whilst our made to measure service is also available on selected products.



### **CONDITIONS OF SALE KITCHENS**

Our conditions of sale are designed to help ensure the planning of your new kitchen goes as smoothly as possible. If you have any further queries about our service or require a full set of our conditions of sale, please contact your local showroom.

A design fee may be charged when you book an appointment. This will be deducted from the final balance. Once you have accepted the estimate, we'll confirm the expected delivery and installation dates.

Your kitchen is unique to you: Each kitchen is made to order. The illustrations, drawings and dimensions in our catalogues are intended as a guide only. When your estimate is produced, it is your responsibility to ensure that the information and specifications it contains meet your requirements.

**Building work:** If you are having any building work carried out as part of your kitchen project, this must be completed before we can undertake a site visit. New kitchens cannot be installed in a damp or freshly plastered space.

**Timescales:** The time needed to plan and install a kitchen varies from home to home. The ordering timescales we provide are a guide only. We will keep you informed of the progress of your kitchen.

**Delivery:** Your kitchen units can be delivered to your local branch for either collection or delivery (additional charges may apply). If you choose to have your units delivered – you will be advised of the delivery date by your Design Consultant. This may involve you having to store them for a day or so until installation commences. Your appliances, accessories and worktops may be delivered separately during the week of your kitchen installation.

From date of delivery: Customers have 5 working days to check off and report shortages/damages, after this point they cannot be accepted.

Installation: Installing a kitchen is a skilled job. Whilst we will endeavour to support your fitter and get your kitchen complete during the planned installation period, remedial work may be required. Your fitter may make several return visits to your home in order to complete your kitchen.

**Specialist worktops:** To ensure a perfect fit, specialist worktops such as Granite and Corian are fitted after the main kitchen is fitted. Lead times for specialist worktops can range from two to eight weeks depending on the material chosen.

Once the specialist worktops have been manufactured, the specialist installer will return to fit them.

Payment: Non credit account customers are to pay a 35% non-refundable deposit on acceptance of our estimate. The balance will be payable two weeks before the delivery day. We accept payment by Switch, Delta, Mastercard, Visa, cash or cheque. Payment for 48hr/10 Day painted kitchens to be made in full at time of purchase.

Prices are valid for 30 days from the date

shown on your estimate.

**Colours and designs:** Due to photographic and printing processes some colours may not be a true representation of the product. Please see sample for actual colour. It may be necessary for us to change designs and specifications without prior notice.

Natural materials: Wood furniture that uses wood components or wood veneers will display natural grain and colour characteristics that may vary from what is featured in showroom displays and photographs. We cannot supply specially matched components.

**Granite and other naturally occurring stone worktops** will also display colour variations and may not match shop-floor samples exactly.

**10-year guarantee:** Our kitchen furniture shown in this brochure comes with a 10-year guarantee. For a full copy of our guarantee, please contact your local Showroom.

#### Kitchen care instructions

Our kitchens are for use in a domestic kitchen environment only. Please note your guarantee may be adversely affected if used for non-general domestic environments. With the appropriate care and maintenance our kitchens are designed to provide many years of reliable service.

#### General kitchen care

If using glass cleaner to clean your glass doors be careful not to damage the finish of the door and cabinet parts while cleaning. Do not spray glass cleaner directly on to the glass or cabinet parts as this may discolour the finish of your kitchen cabinets. Instead, spray a small amount of cleaner onto a lint free cloth or paper towel then wipe the glass.

Always wipe off excess moisture and be careful with extreme heat/steam sources, such as kettles, ovens and toasters. It is recommended that these heat/steam sources are not placed directly under wall units when they are in use; they generate a higher

level of heat and moisture than is often appreciated and can quickly and easily lead to damage of the furniture

Don't open the door of the dishwasher immediately after the programme has ended, as exposure to heat and the high humidity increases the risk that the worktop or door may absorb moisture and swell.

As with all kitchen furniture the most common problems found occur as a result of excessive or prolonged exposure to heat and/or moisture. Always ensure that water is not left around sink areas as damage caused as a result is not covered by the guarantee. Never overload drawers or shelves.

Please note that after a period of time it is quite normal for the colouring of kitchen units to mellow in colour. This is not a manufacturing fault and is a result of exposure to light. This means that any additional parts subsequently ordered for your kitchen, or supplied as replacements under warranty may not be an exact colour match.

The colour of doors and drawer fronts may appear mismatched in colour. This apparent mismatch is sometimes the effect of differing light conditions within your kitchen, (known as metamerism). To check your doors and fascia you should place them side by side in natural daylight for comparison.

#### Care for solid wood and/ or veneered kitchens

Dust kitchen cabinets with a soft lint free cloth. You can dampen the cloth slightly with water or a spray-type dust remover. Do not spray directly on to the kitchen furniture. Wipe dry all surfaces after cleaning. Avoid any agents that contain ammonia, alcohol, bleach or an abrasive.

Clean up spillages immediately using a damp cloth and mild detergent if necessary. Wipe dry with a clean soft cloth. Don't forget to wipe under the base cabinets and the edges of the cabinet doors.

Never use strong detergents, soap pads or steel wool on your kitchen cabinets. These harsh abrasives will mark the finish. Additionally, we recommend that you avoid the use of paste wax and polishes as the build up is difficult to remove and can leave a residue.

Avoid excessive, prolonged exposure to direct sunlight, high temperatures and high humidity as

these can cause damage to the finish of your cabinet.

## Care for laminate, melamine and vinyl kitchens

Periodically clean the interior and exterior surfaces of the door using a soft, damp cloth. Wipe dry all surfaces after cleaning.

Use only cleaning agents that are intended for the materials used in your kitchen. Avoid any agents that contain ammonia, alcohol, bleach or an abrasive.

Clean up spillages immediately using a damp cloth and mild soap if necessary. Wipe dry with a clean soft cloth. Don't forget to wipe under the base cabinets and the edges of the cabinet doors.

Never use detergents, soap pads or steel wool on your kitchen cabinets. These harsh abrasives will mark the finish of your kitchen cabinets.

Avoid excessive, prolonged exposure to direct sunlight, high temperatures and high humidity as these can cause damage to the finish of your kitchen furniture.

#### Care for hand painted kitchens/ paint to order kitchens

It is important that all painted surfaces are handled with care. Our painted products are finished to a very high standard and if treated with the care and attention required they will provide many years of reliable service.

With all of the ranges, the kitchen units are a piece of furniture, and should be treated as such. Treat the kitchen doors with the same care and attention as you would any other hand-finished/painted item of furniture in your home.

The kitchen should be cleaned using a clean lint-free damp cloth with mild household detergent. Any form of furniture polish or other cleaning products should be avoided. Never use any abrasive pads or abrasive cleaners on the furniture. Spills and condensation on either the carcass or the fascias/panels should be cleaned and dried immediately.

### Installation instructions


Installation is only to be carried out by a competent person. Check the suitability of the wall/ceiling before installation commences.

Check that the fastening devices will withstand the forces generated.

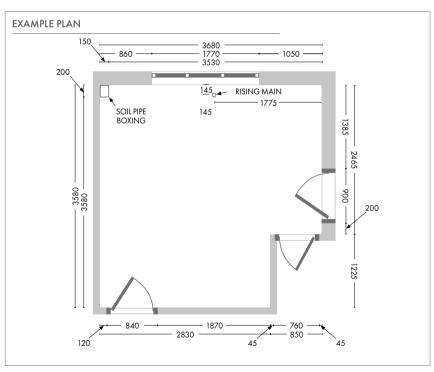
FAILURE TO FOLLOW THESE INSTRUCTIONS MAY INVALIDATE YOUR GUARANTEE.

### **JEWSON KITCHEN DESIGN ENQUIRY FORM**

Karl D o C	·C · · · ·	D D :	C	· D		
Kitchen Range & Specification: By Design Standard By Design Premium						
Project Budget:						
Design & Colour:						
Handle Type and Coo	de:					
APPROXIMATE TIME FRAME			APPROXIMATE BUDG	ET		
APPLIANCES	Built-in F	reestanding	EXISTING APPLIANCE (note dimensions)	S Built-in	Freestanding	
Oven			Oven			
Steam Oven			Steam Oven			
Microwave			Microwave			
Coffee Machine			Coffee Machine			
Hob			Hob			
Hood			Hood			
Fridge			Fridge			
Freezer			Freezer			
Fridge/Freezer			Fridge/Freezer			
Wine Cooler			Wine Cooler			
Dishwasher			Dishwasher			
Washing Machine			Washing Machine			
Tumble Dryer			Tumble Dryer			
Other			Other			
Preferred Brands						
SINKS			TAPS			
Туре		Туре				
Materials		Materials				
Preferred Brands		Preferred Brands				
PREFERRED LIGHTING		PREFERRED TILES				



**SOMETHING TO REMEMBER**: Don't forget to note position of doors, windows (including height to sill), soil pipes and rising main.





jewsonkitchens.co.uk jewsonkitchens.co.uk

### **CREATING YOUR DREAM KITCHEN**

- 1. Design your kitchen in the space below
- 2. Visit your local showroom

- 4. Arrange a home visit
- 5. Complete your dream kitchen
- 3. Discuss your ideas/dreams with our qualified showroom team





128 jewsonkitchens.co.uk jewsonkitchens.co.uk 129

### **SUSTAINABILITY & ENVIRONMENT**

The way we build, refurbish, live and work in our buildings has a vital role to play in saving energy, reducing our carbon emissions and affecting our impact on the environment.

The challenge is simple; we need to use less energy and choose our materials more wisely. We will then create less carbon dioxide when we manufacture, build and live in our buildings.

Our key kitchen suppliers are chosen with sustainability in mind and we are proud to offer products with environmental accreditations to back up their sourcing policies.

### SYMPHONY GROUP

Symphony were the first in the industry to gain accreditation and maintain a full FSC® chain of custody for all our furniture.

The trademark indicates that wood used comes from a well managed source in accordance with strict environmental, social and economic standards. We are committed to supporting international systems of timber from independently verified, well managed forests.

We were also the first to gain BS EN ISO 14001:2004 which endorses our activities to limit the impact on the environment.

The Symphony FSC license code is FSC C008501.

#### JELD-WEN

JELD-WEN aspires to be the industry leader in environmentally responsible practices and products. We have committed ourselves to more sustainable business practices and environmental stewardship. This affects every aspect of our organization and governs our approach to energy efficiency, air and water emissions and indoor air quality. At JELD-WEN, we believe that a healthy environment and healthy business practices go hand-in-hand.

JELD-WEN has a sustainable, renewable timber sourcing policy and are extremely proud to have received FSC® (Forest Stewardship Council®) and PEFC<sup>TM</sup> multi-site chain of custody certifications both dedicated to promoting the responsible forest management. Their doors also meet the EU Timber regulations, effective March 2013, which aims to prevent the trade in illegal harvesting of timber into the European market.

The JELD-WEN FSC license code is FSC® CO 106039 and PEFC license code is PEFC/04-31-1264.

### INTERNATIONAL DECORATIVE SERVICES

When buying from IDS you can be confident that you are trading in goods that are from legal, ethical and sustainable sources. 100% of our wood based products are EUTR compliant and the vast majority are either FSC® or PEFC. We have held Chain of Custody since 2005 and offer certified FSC® or PEFC options across each of our main product areas, including flooring, worktops, panel products, wall panelling, laminates and compact.

The IDS FSC license code is FSC® A000503 and PEFC license code is PEFC/16-44-002.



## **KITCHENS INDEX**

Baden Avant	24	Lucido PTO	32
Baden Form & Ice	20	Lymington	60
Baden Trend	22	Madrid	44
Berlin	42	Metra	36
Clifton	64	Oslo	26
Geneva	34	Oslo PTO	28
Glendale	58	Rochester PTO	54
Hereford	66	Rutland PTO	48
Lisbon	40	Rye PTO	50
Longford	62	Strathmore	56
Lucido	30	Winslow	52



## **ACCESSORIES INDEX**

Appliances	84	<b>Roof Windows</b>	124
Flooring	124	Sinks & Taps	102
Floor Tiles	120	Storage	100
Handles	80	Technology	96
Kitchen Doors	68	Wall Tiles	118
Lighting	98	Worktops	106
Patio Doors	125		

### **JEWSON SHOWROOMS**

ABERDEEN	
1 Stell Road	
Aberdeen	
AB11 5QR	
01224 587399	

### **BRIDGEND** Kingsway Bridgend

CF31 3RY 01656 653674

### **BRIDGNORTH**

Hollybush Road Bridgnorth WV16 4AX 01746 766301

### **BRIDPORT**

Fairfield Bridport DT6 3PD 01308 423651

### BRISTOL

Broadmead Lane Keynsham Bristol BS31 1SA 0117 9861818

#### **BURY ST EDMUNDS**

Cratfield Road Bury St Edmunds IP32 7DF 01284 702562

#### COLEFORD

134

Tufthorn Industrial Estate Coleford GL16 8PJ 01594 832276

#### CONGLETON

Newcastle Road Congleton CW 12 4HD 01260 272272

#### DEREHAM

Greens Road Dereham NR20 3TG 01362 692166

#### DISS

Victoria Road Diss IP22 4GQ 01379 643531

#### **EVESHAM**

St Richards Road Evesham WR11 1AB 01386 442501

#### **EXETER**

Kestrel Way Exeter EX2 7LA 01392 252251

#### **FAKENHAM**

Dereham Road Fakenham NR21 7JX 01328 851451

#### **FARNHAM**

Farnham Trading Estate Farnham GU9 9NS 01252 724224

#### **FLITWICK**

Maulden Road Flitwick MK45 5BT 01525 713811

**IPSWICH** 

**Ipswich** 

IP1 1UP

Greyfriars Road

01473 231231

**ISLE OF WIGHT** 

Trafalgar Road

Newport

PO30 1RT

LEISTON

Leiston

IP16 4RD

Lowestoft

NR33 OPU

01502 566411

Kilnhouse Lane

Lytham St Annes

01253 726831

Unit 1 Tivoli Brooks

01843 290222

NORWICH

MARGATE

Margate

CT9 5TB

FY8 3DT

LYTHAM ST ANNES

01728 830123

**LOWESTOFT** 

Belvedere Road

01983 525111

8-10 Abbey Road

#### GODALMING

Chalk Road Godalming GU7 3HH 01483 414682

### **GLASGOW GOVAN** 92-114 Helen Street

Govan Glasgow G51 3NZ 0141 425 1158

#### **GREAT YARMOUTH**

Boundary Road Great Yarmouth NR31 OJY 01493 657721

#### **HENLEY-ON-THAMES**

99 Reading Road Henley-on-Thames RG9 1BY 01491 574321

#### HEREFORD

Canal Wharf Canal Road Hereford HR1 2EB 01432 272276

#### **HULL SUTTON FIELDS**

Newmarket Road Rotterdam Road Norwich HU7 0XU NR4 6UE 01482 826123 01603 503955

### **JEWSON SHOWROOMS**

#### ORKNEY

Grainshore Drive Kirkwall

Orkney KW15 1GG 01856 888321

#### **OXFORD**

3 Lamarsh Road Oxford OX2 OHF 01865 249821

#### **PEMBROKE**

Station Road Pembroke SA71 4AH 01646 682288

### PENZANCE\*

1 Jelbert Way Penzance TR 18 3AS 01736 333123

#### REDRUTH

Agar Road Redruth TR 15 3FD 01209 213030

#### **ROYSTON**

Royston SG8 5HA

Orchard Road Industrial Estate

#### **SCARBOROUGH**

01763 241561

**Brook Street** Scarborough YO 12 7AB 01723 363441

#### **SHREWSBURY**

Featherbed Lane Shrewsbury SY1 4PR 01743 465832

#### **ST AUSTELL**

Manfield Way St Austell PL25 3HQ 01726 73333

#### **STORNOWAY**

Parkend Industrial Estate Sandwick Isle of Lewis HS2 OAN 01851 705151

#### STRATFORD-UPON-AVON

Wharf Road Stratford-upon-Avon CV37 0AD 01789 296211

#### TORQUAY

Lymington Road, Torquay TQ14AS 01803 314100

#### WATTON

Norwich Road Industrial Estate Watton IP25 60F 01953 881221

#### **WEYMOUTH**

Cumberland Drive Granby Industrial Estate Weymouth DT4 9TB 01305 786611

### LONDON

WIMBORNE

01202 842000

WOODBRIDGE

Wimborne

BH21 2DT

Sun Lane

Woodbridge

01394 385855

York YO30 5PY

01904 691226

Green Lane Trading Estate

IP12 1EG

YORK

Clifton

120 Wimborne Road

Baltic Sawmills Carnwath Road Fulham SW6 3DS

**FULHAM** 

#### **WALTON-ON-THAMES**

KT12 2ST

### 020 7736 5511

Terrace Road Walton-on-Thames 01932 267774

135 iewsonkitchens.co.uk iewsonkitchens.co.uk \*Limited kitchen display



This brochure is the intellectual property of Saint-Gobain Limited.

Registered Office: Saint-Gobain House, East Leake, Loughborough, Leicestershire LE12 6JU

Jewson cannot be held responsible for its content or for any errors or omissions. The colours and finishes are as accurate as possible within the limitations of printing. In the interest of continuing design, development and product improvements, colours designs and specifications may change without prior notice. All dimensions are nominal. This brochure is an invitation to treat and does not form part of a contract of sale A&OE.

Registered in England and Wales, Number 1647362.

JSN 1769

A Saint-Gobain brand







jewsonkitchens.co.uk

